# USING THE IRS DATA RETRIEVAL TOOL

GO TO <u>WWW.FAFSA.GOV</u>



### Deadlines

Information about your deadlines.

### School Code Search

Find your college's school code. Also find detailed information about your college.

### **FAFSA Filing Options**

Learn about the other options for filing your FAFSA.

### **Announcements**

 Use the IRS Data Retrieval Tool (IRS DRT) to update your FAFSA with IRS tax return information. If you have already submitted a FAFSA and would like to use the IRS DRT, click Login to start a correction. Once in the FAFSA, navigate to the "Finances" section, where the option to use

### Thinking About College?



Use FAFSA4caster to see how federal student aid can help you pay for college!

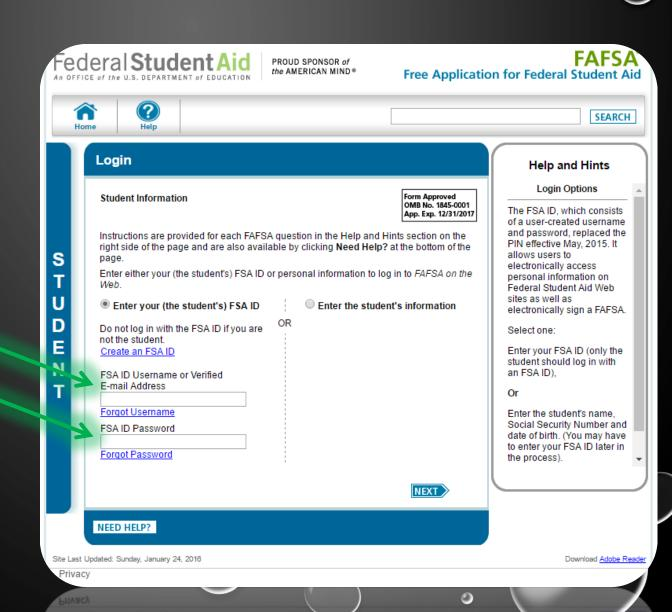
## Click Login



### LOG IN WITH FSA ID

Enter your FSA ID
Username or Verified
E-mail Address

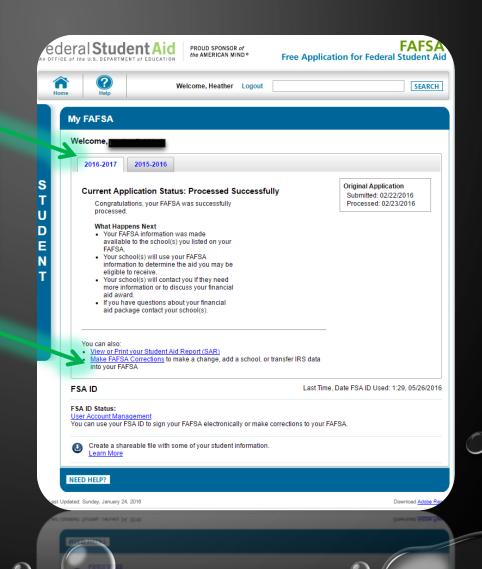
Enter your FSA ID Password and click Next



### MY FAFSA

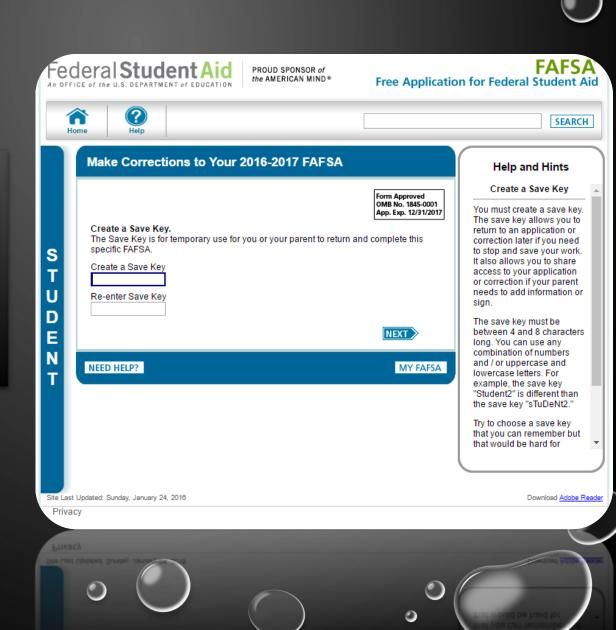
Be sure to select the correct aid year

Select Make FAFSA Corrections



### CREATE A SAVE KEY

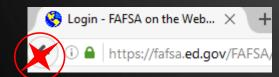
Save key must be between 4 to 8 characters and any combination of numbers/letters

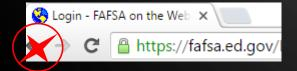


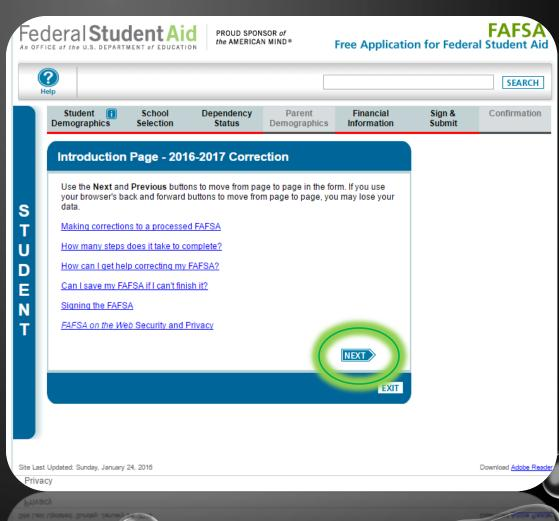
# INTRODUCTION PAGE - CORRECTION

Always use the Next and Previous buttons within the FAFSA

Never use the "Back" button on your browser for FAFSA

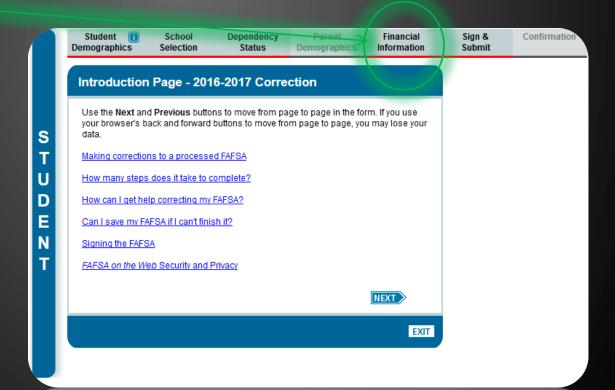






# SELECT FINANCIAL INFORMATION

To skip to the IRS Data
Retrieval Tool,
select Financial
Information
from the menu

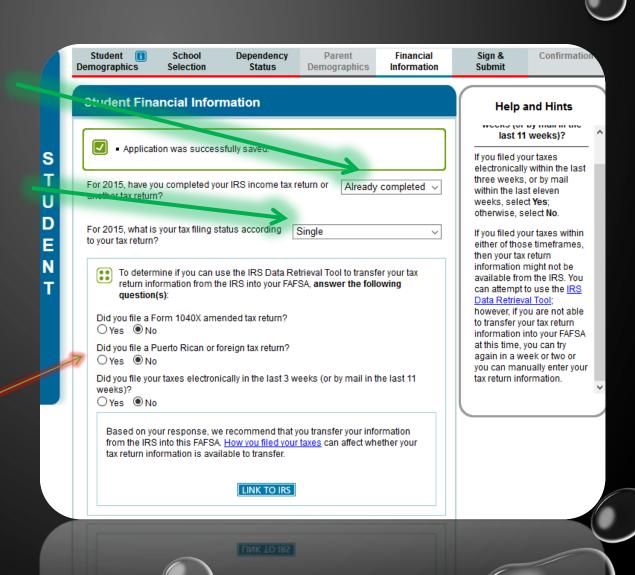


### TO TRANSFER THE DATA...

Important: You must select "Already Completed"

Select your tax filing status

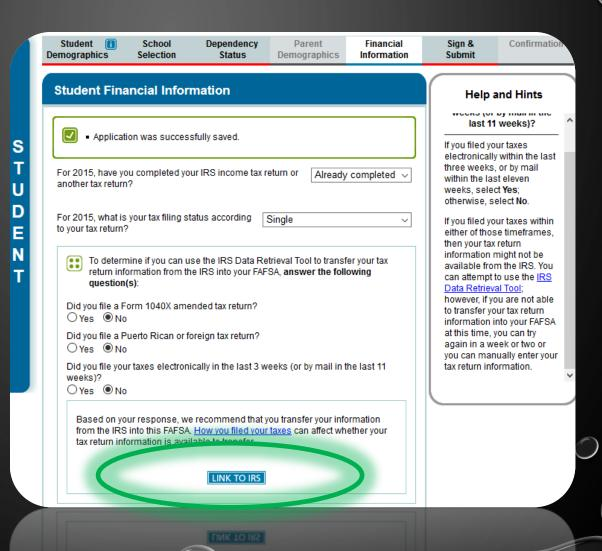
Important: If you answer Yes to any of these questions, you will not be able to use the IRS Link



# After you've answered the tax status and following questions; click

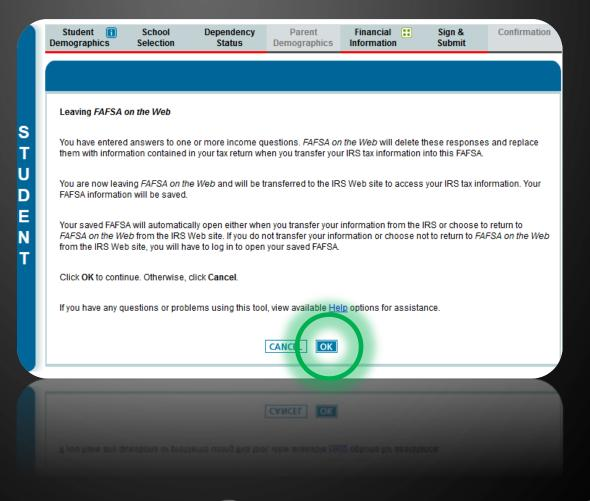
"Link to IRS"

### SELECT LINK TO IRS



### INFORMATION PAGE

Your
FAFSA
data will
be saved
up to this
point;
click OK



### USE OF GOVERNMENT SITE

# Read the IRS Site warning and then click OK

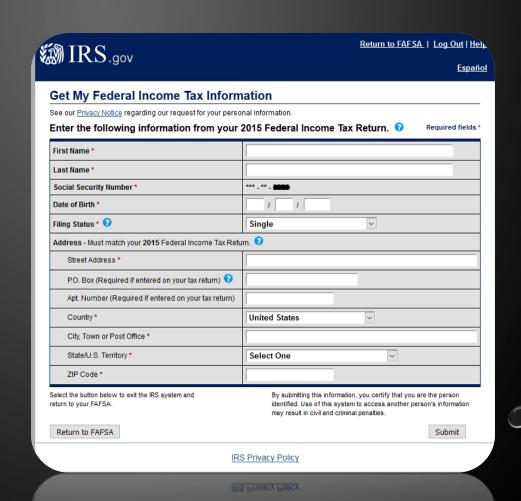
#### THIS U.S. GOVERNMENT SYSTEM IS FOR AUTHORIZED USE ONLY!

Use of this system constitutes consent to monitoring, interception, recording, reading, copying or capturing by authorized personnel of all activities. There is no right to privacy in this system. Unauthorized use of this system is prohibited and subject to criminal and civil penalties, including all penalties applicable to willful unauthorized access (UNAX) or inspection of taxpayer records (under 18 U.S.C. 1030 and 26 U.S.C. 7213A and 26 U.S.C. 7431).



### FILL IN MISSING INFORMATION

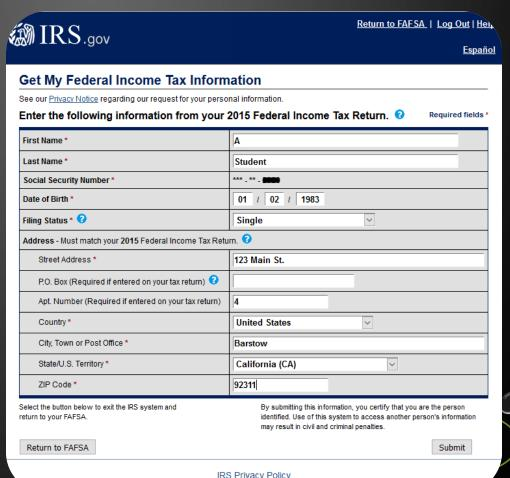
Fill in any missing information; street address, city, state and zip code



# MATCH THE ADDRESS! AND CLICK SUBMIT!

You must match the address on your most recent tax return!

Click Submit!



IRS Privacy Policy

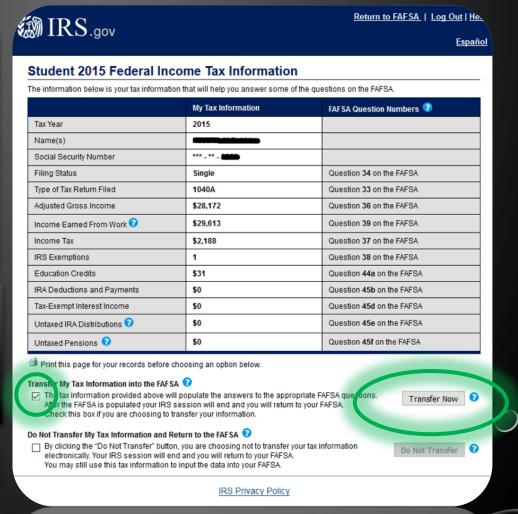


### TRANSFER THE DATA...

If the link was successful, you'll see your IRS Tax data on the site

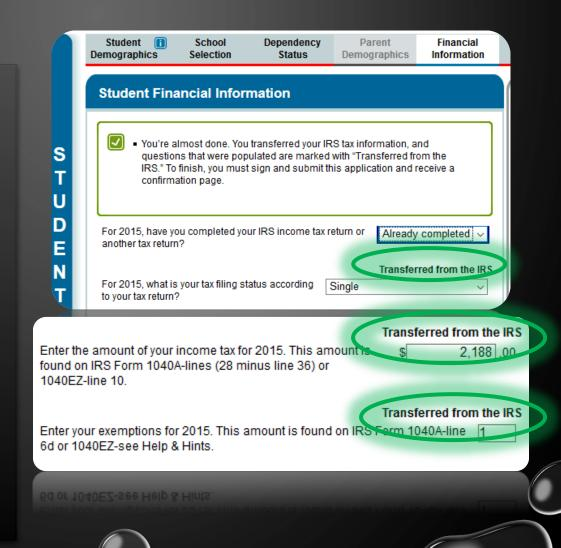
Select the check box next to "Transfer My Tax Information into the FAFSA"

Click Transfer Now



### CHECK THE INFORMATION

You'll see in bold "Transferred from the IRS" for several income questions; do not change these answers!



### SIGN AND SUBMIT!

At the bottom of the page click "Check for Errors" or "Next"



We are almost done...

### SIGN AND SUBMIT!

Be sure to click
"Agree" and then
click "Submit My
FAFSA Now"

